

CTL LEATHER INC.



COMMON INDUSTRY PRACTICES FOR:

Aniline/Wax / Oil Pull Up Leathers

Your Partner In Design

Six Basic Steps To Selling/picking the right Leather

Step 1

Qualify Lifestyle and usage.

Assess who, how, and where.

Is it for commercial use, residential use, high Traffic/Low?

Step 2

Quiz customers knowledge of leather.

Assess customers understanding and expectations.

Do you want the leather to look aged and rustic, natural, consistent?

Step 3

Educate the customer.

Add whatever knowledge is necessary to correct or broaden a customers understanding of leather. Explain to them what they will see in a finished product so that there are no surprises.

Step 4

Direct the customer.

Demonstrate the correct leather usage.

Step 5

Build Excitement.

Highlight the value of leather and durability.

Highlight the fantastic colours, textures, natural markings (if applies)

Step 6

It is best to find an experienced upholsterer/cutter that specifically cuts leather (especially with anilines)

Get the Upholsterer and the supplier involved if they are not familiar with cutting leather.

CTL LEATHER INC.

Your Partner In Design

Full or Pure Aniline Leather:

- Usually made from premium-quality hides, referring to the finest open grain, top-grain leather hides that have been immersed in aniline dye only, whereas the dye is absorbed naturally through the skin. (the surface of a full-grain hide has not been mechanically altered), not buffed, embossed or corrected in any way.
- Susceptible to fading and stains. Sensitive to light and heat.
- The natural surface markings are not concealed, but accentuated for charm and uniqueness, bringing out all the natural markings, or rather LIFE of the cow. Will feature a noticeable natural grain pattern, range marks, barbed wire scars, wrinkles and scratches.
- The softest most luxurious and natural-looking leather un-retouched, resulting in subtle color and shading differences from hide to hide, lot to lot and even within the 1 skin alone.
- Generally more expensive than other types of leather, specifically the European cow.

Wax and Oil Pull Up Leathers:

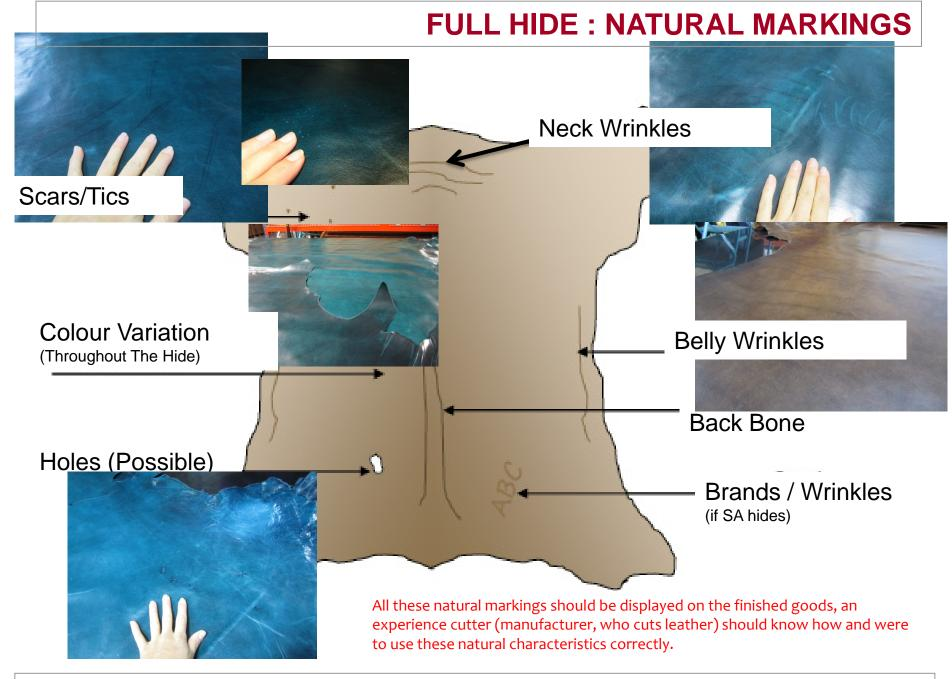
- Refers to full top grain leathers that derives color from dyes, waxes and oils used in tanning.
- Oil pull up leathers can, by design, become lighter in shade and tone around pulled corners and edges after upholstering, or use of the finished product.
- The pulled upholstered areas immediately take on a beautiful aged look that should have taken years to create.
- Susceptible to fading and stains. Sensitive to light and heat.
- The natural surface markings are not concealed, but accentuated for charm and uniqueness, bringing out all of the natural markings, or rather LIFE of the cow. Will feature a noticeable natural grain pattern, range marks, barbed wire scars, wrinkles and scratches.
- The softest most luxurious and natural-looking leather un-retouched, resulting in subtle color and shading differences from hide to hide, lot to lot and even within the 1 skin alone.
- Generally more expensive than other types of leather, specifically the European cow.

Hide Characteristics of Anilines/Wax-Oil Pulls:

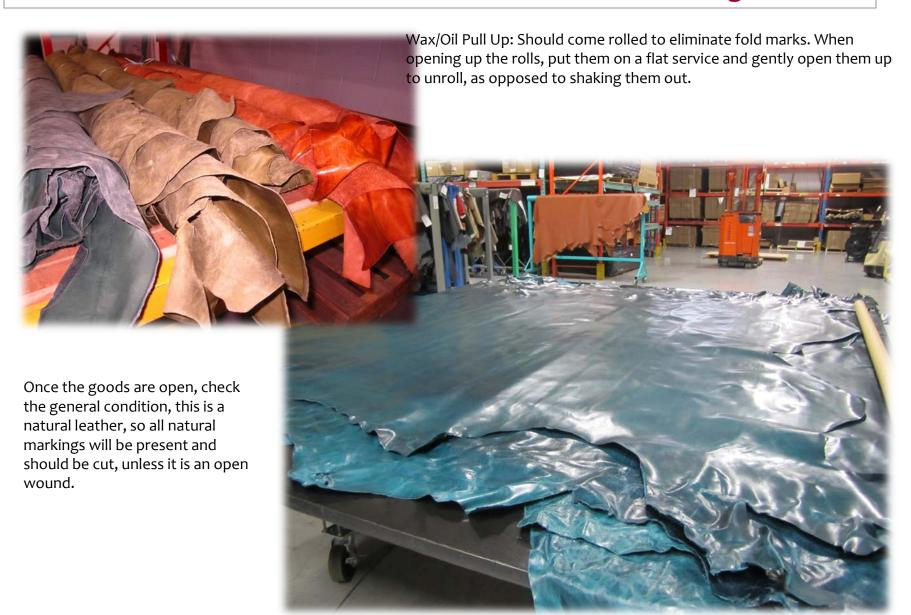
These natural furrows appear along the backbone of the hide. These marks are the hallmark of fine natural leather.

Neck and shoulders wrinkles and belly wrinkles. Deep folds in the neck and shoulder area of the hide create these marks. These natural wrinkles are generally associated with the finer more expensive grades of leather. Softness category.

The more true surface grain present, the more natural and soft the leather. When surface grains are covered, the cost is lowered and may lose softness. Full Grain or Full Top Grain – Keyword here is "full top grain", meaning 100% natural hide, nothing has been removed or altered from the top grain surface. Typically the most expensive leather. Supple and fabulous to the touch. Multiple Effects – Defined by more than two special effects, such as hand-rubbing or oils/waxes and dyes that create an upscale look and price. Active Effects – Injection of oil or wax to create a color-burst when stretched during the upholstering process. Often referred to as "Pull-Up" leather. Beautiful in its own, but does need proper care.



Receiving Practice




Receiving and Cutting Practice



Lay them out on the table and match them up before cutting so that you can have a consistent colour within the piece of furniture. This is not a fool proof system, but allows you do to a better job with each piece. This leather is natural and will vary within the hide, hide to hide and lot to lot.

When you are doing this practice, it is important to try and match light to light, dark to dark and colour to colour, so that your finished product is as consistent as can be. For this sort of leather it is VERY common to have back or seat or outer panels that are different shades, but TRY and make them as close as possible.

Receiving and Cutting Practice



CTL LEATHER INC

416-449-4770
























PROHII Finished Contract Displaying Natural Colouration/Markings





